CLASSE 2



EM 202 Basic - Executive chair







TECHNICAL DETAILS

i	ın	ih	1	Ы	\/

in mesh covered with fabric, eco-leather or leather on the front and finished with horizontal stitching, fixed to an aluminium body made of side and cross elements, joined together to support and keep the mesh stretched. The upholstered mesh backrest adapts to the user's body shape while properly supporting the spine. White or black painted or polished aluminium finish. Available with high and low backrest.

armrests

<u>in die-cast aluminium</u> with black or white polyurethane elbow-rests. On request, the elbow-rests can be upholstered to match the seat.

device

tilting device (with polished finish cover) <u>lockable in 4 positions</u> with lateral adjustment of the backrest's resistance in relation to user's weight. This device allows to change the user's position while maintaining the proper trunk/thigh angle. A soft release system allows the user to control the movement of the backrest when released



height adjustment

with gas lift system, which allows a 10 cm excursion.

base

<u>5-star base</u> in polished aluminium or with black or white epoxy powder coating. Self-locking, dualtread, rubbered, swivel castors (Ø 60 mm for polished base, Ø 65 mm for white or black painted base).

ergonomics

Classe 2 is equipped with the necessary mechanisms for proper and comfortable use, even for prolonged periods, as long as the following conditions are met: the standard sitting position requires maintaining angles of 90° between torso and thigh, between thigh and leg, and between leg and foot. These last two angles are essential so that the foot, resting completely on the surface below, discharges part of the weight of the lower limb onto it, preventing excessive compression on the back thigh surface and promoting blood circulation to the heart.



base finishes	Polished aluminium	Black aluminium	White aluminium	
armrest finishes	Black polyurethane	White polyuretha	ane Opholstered	
backrest mesh finishes	Cat. K Max S9NE			
finishes	Cat.D Skill (eco-leather)			
	PGM3 PG	TR PGCD	PGTA PGR1 PGC	cg PGBZ
	PGGB PG	VC PGM2	PGNE	
	Cat. F			
	Step STX2 STX	z9 STSB	STE1 STBS STV	U STE4
	STE3 STI			
	Chili S0G6 S0	G2 S0G3	SOM3 SOV2 SOR	O SOR4
	SORA SO		SOB9 SOB8 SOV	
	S0V7 S0		3000 3000	3000
	3077	114		
	Stromboli			
	S8G0 S8		S8R3 S8R2 S8B	3 S8B2
	S8B0 S8'	V2 S8NE		
	Silvertex			
	SBR7 SB	V1 SBR3	SBR4 SBR5 SBR	SBB7
	SBB3 SB	B6 SBG1	SBBI SBM2 SBV	4 SBV6
	SBV3 SB	G6		
	Valencia			
	SWR6 SW	/BI SWV7	SWRA SWR8 SWI	R3 SWR2
	SWB8 SW	/G4 SWB9	SWB2 SWM6 SW	GO SWG8
	swg7 sw	/G1		
	Jet			
	JTW2 JTV		JTGM JTYF JT1F	
	JTO1 JTF		JT07 JTVI JTG	
	JTC1 JTV	V8 JTB3	JTZ6 JTM2 JTZ	0



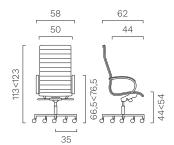


ABACUS

Executive

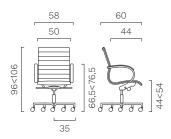
High backrest.
Tilting device lockable in 4 positions.

Die-cast aluminium armrests with elbow-rests.



Medium backrest. Tilting device lockable in 4 positions.

Die-cast aluminium armrests with elbow-rests.







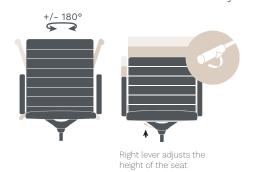


TECHNICAL DETAILS

unibody	in mesh covered with fabric, eco-leather or leather on the front and finished with horizontal stitching, fixed to an aluminium body made of side and cross elements, joined together to support and keep the mesh stretched. The upholstered mesh backrest adapts to the user's body shape while properly supporting the spine. White or black painted or polished aluminium finish. Available with medium and low backrest.
amrests	in die-cast aluminium with black or white polyurethane elbow-rests. On request, the elbow-rests can

<u>in die-cast aluminium</u> with black or white polyurethane elbow-rests. On request, the elbow-rests can be upholstered to match the seat.

device <u>swivel with automatic return</u> (180° right 180° left rotation) for swivel seat with 5-star base on glides. The device allows the seat to automatically return to its initial position.



adjustment	height-adjustment with gas lift system, which allows a 10 cm excursion.
fork support	in die-cast aluminium, polished finish or painted in white or black.
base	<u>5-star base</u> in polished aluminium or with black or white epoxy powder coating. Self-locking, dual-tread, rubbered, swivel castors (Ø 60 mm for polished base, Ø 65 mm for white or black painted base) or glides.

ergonomics

Classe 2 is equipped with the necessary mechanisms for proper and comfortable use, even for prolonged periods, as long as the following conditions are met: the standard sitting position requires maintaining angles of 90° between torso and thigh, between thigh and leg, and between leg and foot.

These last two angles are essential so that the foot, resting completely on the surface below, discharges part of the weight of the lower limb onto it, preventing excessive compression on the back thigh surface and promoting blood circulation to the heart.



base finishes	Polished aluminium	Black aluminium	White aluminium
elbow-rests finishes	Black polyurethane	White polyurethane	Upholstered
backrest mesh finishes	Cat. K Max S9NE		
fabrics	Cat.D Skill (eco-leather)	0 2002	
	PGM3 PGTR PGGB PGVC	PGCD PGTA PGM2 PGNE	PGR1 PGCG PGBZ
	Cat. F Step		
	STX2 STZ9 STE3 STE2	STSB STE1	STBS STVU STE4
	Chili S0G6 S0G2	S0G3 S0M3	SOV2 SORO SOR4
	SORA SOR7 SOV7 SONE	SOR2 SOB9	SOB8 SOV5 SOV6
	Stromboli S8G0 S8M1	S8R1 S8R3	S8R2 S8B3 S8B2
	S8B0 S8V2	S8NE	
	Silvertex SBR7 SBV1	SBR3 SBR4	SBR5 SBR6 SBB7
	SBB3 SBB6 SBV3 SBG6	SBG1 SBBI	SBM2 SBV4 SBV6
	Valencia SWR6 SWBI	SWV7 SWRA	SWR8 SWR3 SWR2
	SWB8 SWG4 SWG7 SWG1	SWB9 SWB2	SWM6 SWG0 SWG8
	Jet JTW2 JTW3	JTH2 JTGM	JTYF JT1R JTRG
	JTC1 JTV8	JTVM JT07 JTB3 JTZ6	JTVI JTG3 JTV7 JTM2 JTZ0

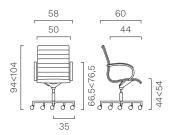




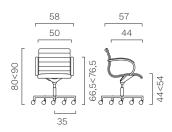
ABACUS

Meeting

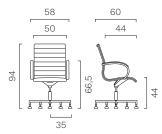
Medium backrest. Gas lift system. 5-star base on castors.



Low backrest. Gas lift system. 5-star base on castors.



Medium backrest. Swivel device with automatic return. 5-star base with glides.









TECHNICAL DETAILS

براء مطانون	
unibody	

in mesh covered with fabric, eco-leather or leather on the front and finished with horizontal stitching, fixed to an aluminium body made of side and cross elements, joined together to support and keep the mesh stretched. The upholstered mesh backrest adapts to the user's body shape while properly supporting the spine. White or black painted or polished aluminium finish. Available with low backrest.

armrests

<u>in die-cast aluminium</u> with black or white polyurethane elbow-rests. On request, the elbow-rests can be upholstered to match the seat.

device

<u>swivel with automatic return</u> (180° right 180° left rotation) for swivel seat with 5-star base on glides. The device allows the seat to automatically return to its initial position.



fork support

in die-cast aluminium, polished finish or painted in white or black.

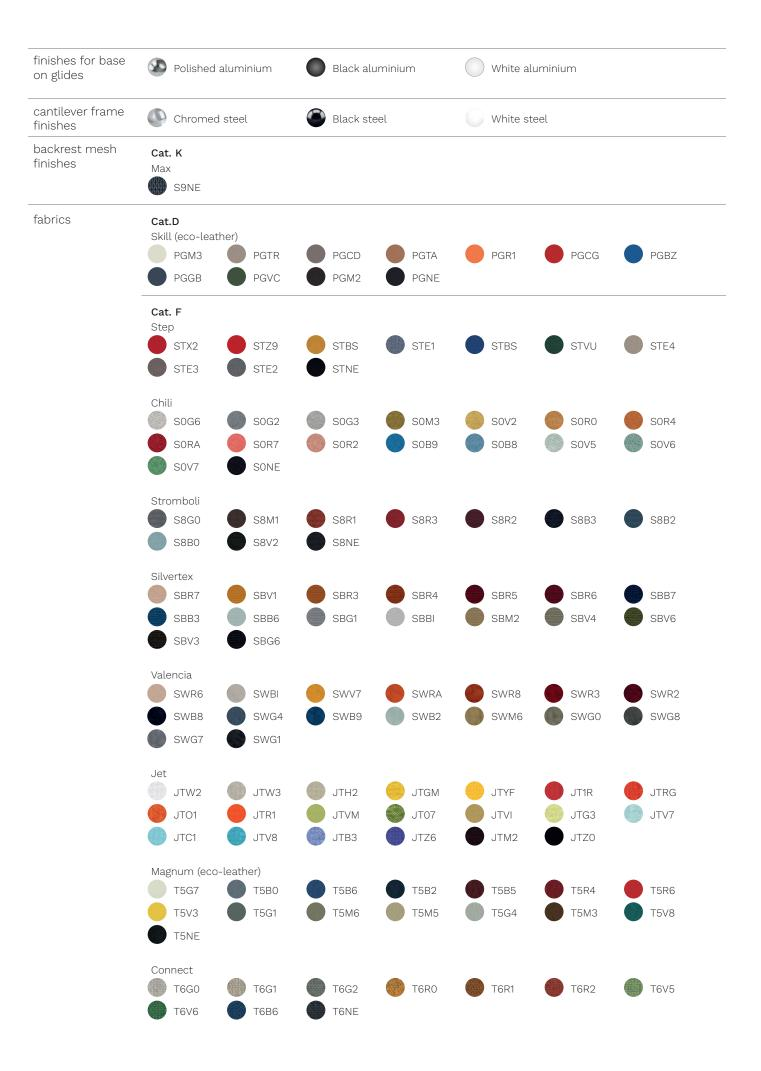
base

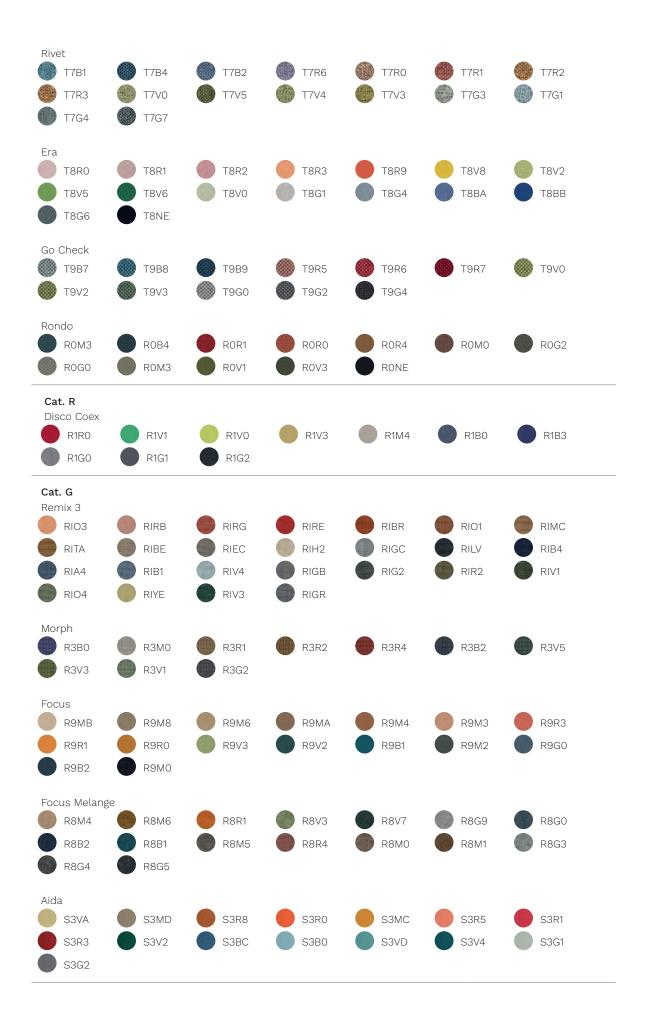
- <u>5-star base</u> in polished aluminium or with black or white epoxy powder coating. With glides.
- oval steel tube <u>cantilever frame</u> (with reinforcing core in the front curvature), chromed or white and balck painted.

ergonomics

Classe 2 is equipped with the necessary mechanisms for proper and comfortable use, even for prolonged periods, as long as the following conditions are met: the standard sitting position requires maintaining angles of 90° between torso and thigh, between thigh and leg, and between leg and foot. These last two angles are essential so that the foot, resting completely on the surface below, discharges part of the weight of the lower limb onto it, preventing excessive compression on the back thigh surface and promoting blood circulation to the heart.









ABACUS

Visitor

Swivel device with automatic return. 5.star base on glides.

Cantilever frame.

